
ULTRA-LOW EXPANSION GLASS-CERAMICS





CLEARCERAM®-Z



(1)

INDEX

CLEARCERAM [®] -Z	2
Key Properties of CLEARCERAM [®] -Z	3
1 Thermal Properties	4
2 Mechanical Properties	8
3 Optical Properties	10
4 Chemical Properties	12
5 Electrical Properties	13
6 Helium Permeability	14
7 Internal Quality	15
Chart of Properties	16

CLEARCERAM[®]-Z

CLEARCERAM[®]-Z is a Glass-Ceramic with an Ultra-Low Thermal Expansion Coefficient which was developed by Ohara based on our knowledge of High Homogeneity Melting and Precise Crystallization. This material is produced under tightly controlled conditions and offers outstanding thermal, mechanical and chemical properties. There are 2 versions of CLEARCERAM[®]-Z; CCZ Regular and CCZ HS.



ø1800 Mirror Blank

 $\binom{2}{2}$



Key Properties of CLEARCERAM[®]-Z

1 Ultra-Low Expansion

The material shows almost Zero Thermal Expansion over a wide temperature range and offers superior thermal shock resistance. CCZ Regular offers lower thermal expansion across a wide temperature range, while the CCZ HS offers lower thermal expansion near room temperature.

2 Superior Mechanical Properties

The material is comprised of approximately 70% ceramic, which makes the mechanical characteristics superior to regular amorphous glass when comparing properties such as Young's Modulus, Rigidity, Bending Strength, and Hardness.

3 Superior Machinability

The crystal grain structure of the material prevents the propagation of micro cracks caused in machining processes. This property allows the material to be processed into various shapes with high accuracy, with ease of machinability and elevated yield rates.

4 Excellent Chemical Properties

The material has very high chemical durability and is very stable in various cleaning and thin-film coating processes. CLEARCERAM[®]-Z does not contain Na, K, B, F, and Pb in its composition which is a main reason for the excellent chemical resistance the material displays.

3


1-1 Thermal Expansion Properties

The most outstanding characteristic of CLEARCERAM[®]-Z is its thermal expansion property. The CCZ Regular maintains an extremely low thermal expansion over a wide temperature range. The HS Grade shows almost zero expansion near room temperature.

The Coefficient of Thermal Expansion of CLEARCERAM[®]-Z is guaranteed for the temperature range of $0 \sim 50^{\circ}$ C.

CCZ Regular	0.0±1.0×10 ⁻⁷ /°C
CCZ HS	0.0±0.2×10 ⁻⁷ /°C

Chart No.1 & 2 show the curves of the thermal expansion. CCZ Regular offers lower thermal expansion across a wide temperature range, while the CCZ HS offers lower thermal expansion near room temperature.



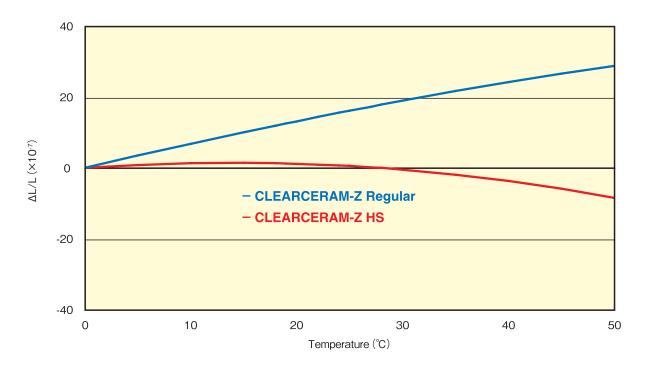


Chart No.1 Thermal expansion curves for CLEARCERAM[®]-Z (Temp. Range: 0~+50°C)

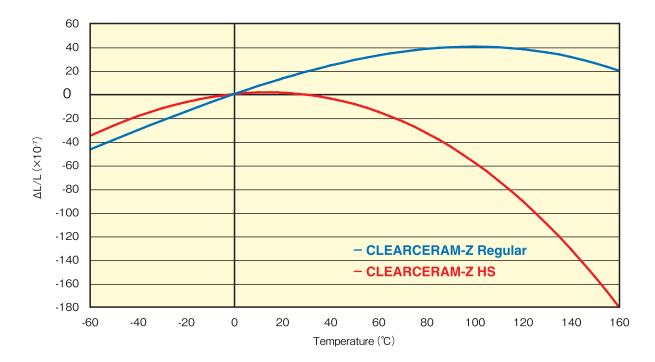


Chart No.2 Thermal expansion curves for CLEARCERAM®-Z (Temp. Range: -60~+160°C)

Ohara's ability to measure Precision Expansion Coefficient:	Temp. Range = 0~50°C, Repeatability σ = 0.05×10 ⁻⁷ /°C
-------------------------------------------------------------	----------------------------------------------------------------------

1-2 Thermal Expansion Properties at Extremely Low Temperatures

Chart No.3 shows the curves of thermal expansion for CCZ Regular and CCZ HS at extremely low temperatures.

This data was obtained by the National Institute of Advanced Industrial Science and Technology.

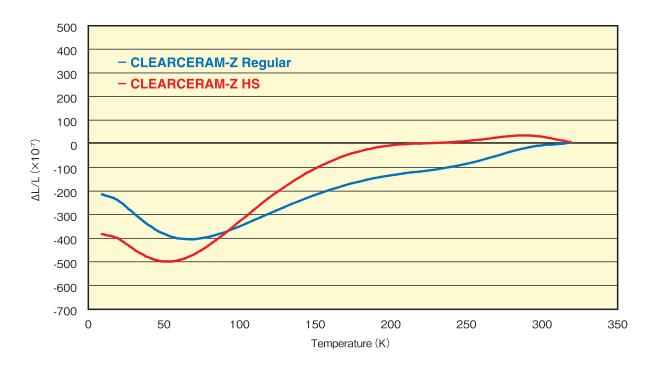


Chart No.3 Thermal expansion curves for CLEARCERAM®-Z (Temp. Range: 10~320K)



Light Weight Processing Product (Water Jet / Diffusion Bonding Method)


6

1-3 Thermal Conductivity

	CCZ Regular	CCZ HS
Thermal Conductivity (W/(m•K))	1.51	1.52
Thermal Diffusion (×10 ⁻⁴ m ² /s)	0.00762	0.00775
Specific Heat (kJ/(kg•K))	0.777	0.773

1-4 Thermal Resistance

The operational temperature of CLEARCERAM[®]-Z is 650°C. Even after storing in an environment of 650°C ×100 hours, there is little variation in the thermal expansion coefficient and the refractive indices.



CLEARCERAM[®]-Z Processed by Water-Jet

2-1 Young's Modulus and Rigidity

Chart No.4 shows the relationship between Young's Modulus and Rigidity Modulus verse Temperature for CLEARCERAM[®]-Z. The Young's Modulus and Rigidity Modulus remain very stable, even when the material is heated up to 300°C.

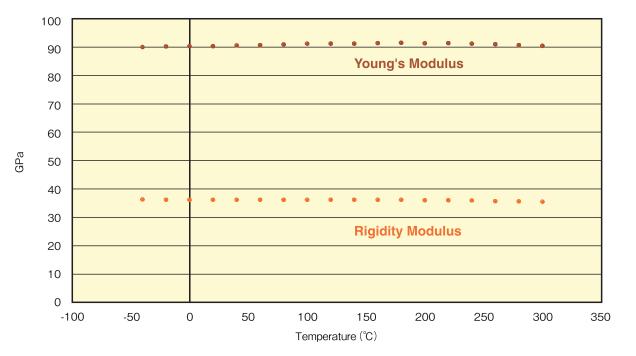


Chart No.4 Young's Modulus & Rigidity of CLEARCERAM®-Z

	CCZ Regular	CCZ HS
Young´s Modulus GPa	90	90
Rigidity GPa	36	36
Poisson´s Ratio	0.25	0.25

2-2 Bending Strength

Values by Four-Point Measuring Method per JIS R1601 procedure.

CCZ Regular	116 MPa
CCZ HS	111 MPa

2-3 Hardness


	CCZ Regular	CCZ HS
Knoop Hardness Hk	600	640
Vickers Hardness Hv	680	700

2-4 Specific Gravity & Abrasion

	CCZ Regular	CCZ HS
Specific Gravity	2.55	2.55
Abrasion Aa	62	64

2-5 Change in Surface by Coating

Precisely polished surfaces of CLEARCERAM[®]-Z do not change after coating with metals (such as Cr), and the coatings remain stable over time (no aging).



CLEARCERAM[®]-Z disks with various coatings

3-1 Refractive indices at various wavelengths

Spectral Lines	n ₁₈₁₃	n ₁₅₂₉	n ₁₁₂₉	n _t	n _{c´}
Wave length (nm)	1813.07	1529.58	1128.64	1013.98	643.85
Regular Grade	1.52441	1.52819	1.53334	1.53499	1.54357
HS Grade	1.52484	1.52863	1.53379	1.53545	1.54409

Spectral Lines	n _d	n _e	n _F	n _g	n _h
Wave length (nm)	587.56	546.07	479.99	435.83	404.65
Regular Grade	1.54607	1.54841	1.55350	1.55838	1.56300
HS Grade	1.54662	1.54899	1.55415	1.55913	1.56387

3-2 Optical Transmission

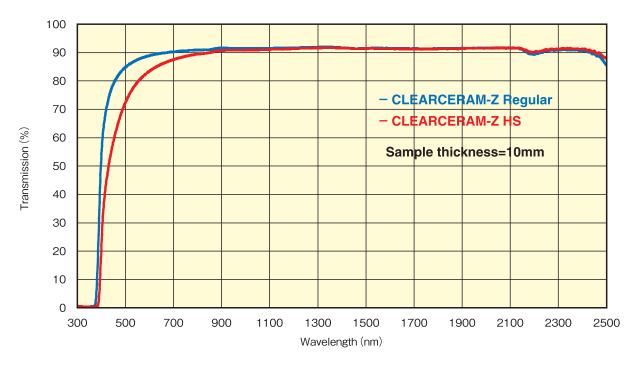


Chart No.5 Transmission Curves for CLEARCERAM®-Z





3-3 Effect of Temperature on Ref	ractive Indices
----------------------------------	-----------------

Temp. Range		dn/dt relative (10 ⁻⁶ /°C)						
(°C)	1523	t (1013.98)	C' (643.85)	He-Ne	D (589.29)	e (546.07)	F' (479.99)	g (435.84)
-40 ~ -20	12.6	12.7	13.2	13.2	13.4	13.6	14.0	14.4
-20 ~ 0	13.0	13.1	13.6	13.6	13.8	14.0	14.4	14.8
0 ~ 20	13.3	13.5	14.0	14.0	14.2	14.4	14.8	15.2
20 ~ 40	13.7	13.8	14.4	14.4	14.6	14.8	15.2	15.7
40 ~ 60	14.0	14.2	14.8	14.8	15.0	15.2	15.7	16.2
60 ~ 80	14.4	14.6	15.2	15.2	15.4	15.6	16.1	16.6

CLEARCERAM[®]-Z Regular

CLEARCERAM[®]-Z HS

Temp. Range	dn/dt relative (10 ⁻⁶ /°C)							
(°C)	1523	t (1013.98)	C´ (643.85)	He-Ne	D (589.29)	e (546.07)	F' (479.99)	g (435.84)
-40 ~ -20	12.3	12.7	12.8	12.9	13.0	13.2	13.5	13.9
-20 ~ 0	12.7	13.1	13.3	13.4	13.5	13.7	14.1	14.5
0 ~ 20	13.2	13.5	13.8	13.9	14.0	14.2	14.6	15.0
20 ~ 40	13.7	13.8	14.3	14.4	14.5	14.7	15.1	15.6
40 ~ 60	14.1	14.2	14.8	14.9	15.0	15.2	15.7	16.2
60 ~ 80	14.6	14.6	15.3	15.4	15.5	15.7	16.2	16.7

4-1 Powder Method

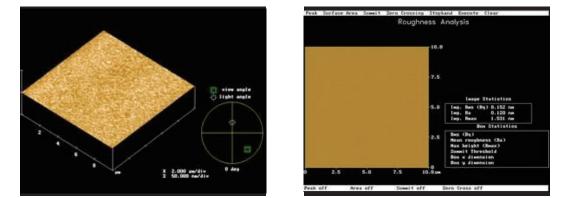
The Chemical Resistance of CLEARCERAM[®]-Z is determined using a testing method written in Japan Optical Glass Industrial Standards (JOGIS). The alkali resistance is determined by Ohara's own method.

For testing, CLEARCERAM[®]-Z is milled to a grain size of $425 \sim 600 \mu$ m. Then it is kept in boiling water for 60 minutes in a quartz flask which is situated in a platinum basket. The reduction in weight (wt%) is determined after this process is complete and the material is allowed to dry. We use Pure Water (pH6.5~7.5), for the Water Resistance Test, 0.01N Nitric Acid solution for the Acid Resistance Test, and 0.1N NaOH solution for the Alkali Resistance Test.

	CCZ Regular	CCZ HS	Std.
Water Resistance Rw	Class 2	Class 1	JOGIS
Acid Resistance RA	Class 1	Class 1	JOGIS
Alkali Resistance Ralk	0.25%	0.21%	OHARA

CLEARCERAM[®]-Z has excellent chemical properties and offers better chemical resistance than amorphous glasses.

Polished Surface of CLEARCERAM[®]-Z (AFM)



Rms: 0.15nm Ra: 0.12nm CLEARCERAM[®]-Z can be precisely polished to extremely low surface roughness values.

5-1 Volume Resistivity

Volume Resistivity at various temperatures.

Temp. (°C)	CLEARCERAM [®] -Z Regular (Ω•cm)	CLEARCERAM [®] -Z HS (Ω•cm)
25	1.5 ×10 ¹²	6.4×10^{12}
100	1.8 ×10 ¹⁰	2.9×10^{10}
200	8.6 ×10 ⁸	1.9 ×10 ⁹
300	1.0 × 10 ⁸	6.4×10^{7}
400	1.2×10^{7}	6.1×10^{6}
500	1.5 ×10 ⁶	1.5 ×10 ⁶
600	3.4×10^{5}	3.8×10^{5}
700	9.8 ×10 ⁴	1.0×10^{5}

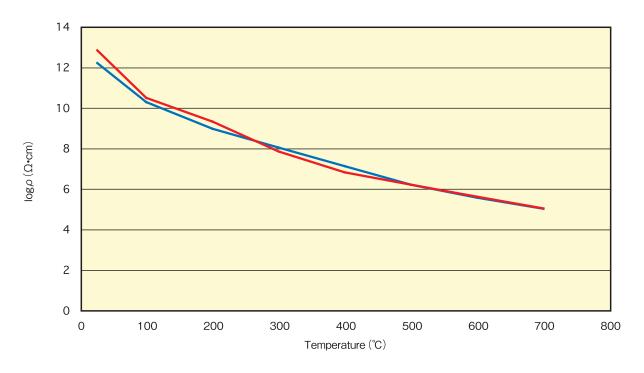


Chart No.7 Volume resistivity of CLEARCERAM®-Z at various temperatures.

6-1 Helium Permeability

Helium Permeability: Unit ×10⁻¹¹ Pa·m³/sec.


25°C	100°C	200°C	300°C	350°C
< 0.1	< 0.1	2.6	5.4	8.6

• Sensitivity limit of helium permeability test: 0.1×10-11 Pa·m³/sec.

6-2 Outgassing

CLEARCERAM[®]-Z is composed of various elements, but the level and the type of outgassing is comparable to quartz glass. There is little emission of metal based gas and CLEARCERAM[®]-Z will not contaminate high level vacuum chambers.

• CLEARCERAM®-Z was heated from room temperature to 1,000°C for the outgassing test.



EUVL Mask Substrates made of CLEARCERAM®-Z

The internal quality of CLEARCERAM[®]-Z is controlled with the sizes of the products shown below:

7-1 Product Size

W (mm)	L (mm)	t (mm)
~ 200	~ 3,200	~80
200~500	~ 700	~ 80

7-2 Bubbles and Inclusions

The chart shows the classification of bubbles and inclusions of CLEARCERAM[®]-Z This classification includes all bubbles and inclusions measuring ≥ 0.1 mm.

Class	C1	C2	C3	C4 (Standard)
The total cross-section of bubbles in 100cc (mm ²)	< 0.03	≧0.03 <0.1	≧0.1 <0.25	≧0.25 <2.0

• Class C4 standard material will be used a tighter Class is designated.

7-3 Striae

Striae in CLEARCERAM[®]-Z is inspected in one direction with high intensity light by qualified inspectors.

Striae Class of CLEARCERAM[®]-Z are classified as below:

Class	Class Definition
C1	No visible striae
C2	Striae is light and scattered
C3	Only slight parallel striae is detected
C4 (Standard)	Any case which does not apply to Class C3

• Class C4 standard material will be used a tighter Class is designated.

Chart of Properties

	CLEARCERAM [®] -Z	Regular	HS	
	CTE (×10 ⁻⁷ /°C) 0~50	0.0±1.0	0.0±0.2	
Thermal Properties	Thermal Conductivity (V	1.51	1.52	
	Young´s Modulus (G	Pa)	90	90
	Rigidity (GPa)		36	36
	Poisson's Ratio		0.25	0.25
Mechanical	Knoop Hardness	łk⁺	600 (6)	640 (6)
Properties	Vickers Hardness	680	700	
	Abrasion Aa*	62	64	
	Bending Strength (M	116	111	
-	Specific Gravity	2.55	2.55	
	Refractive Index r	1.546	1.547	
	Refractive Index (1550	1.528	1.528	
Option Dup partice	Abbe Number V	55.5	55.0	
Optical Properties	Internal Transmittance (%) (10mmt)	500nm	>85	>80
		980nm	>98	>97
		1550nm	>98	>98
	Water Resistance (Powder	Class 2	Class 1	
Chemical Properties	Acid Resistance (Powder	Class 1	Class 1	
	Alkali Resistance (Powder)	0.25%	0.21%	
Electrical Properties	Volume Resistivity (Ω/cm) 25°C		1.5 ×10 ¹²	6.4 ×10 ¹²

• Values in the chart may change due to ongoing development activity.

*JOGIS **OHARA

•Product Size: In case of a material requirement for product sizes which are outside of the range shown in Category No. 7 of this Catalog, please consult us. The maximum product weight we can achieve is approximately 3 tons.



CHARA[®] OHARA Incorporated

15-30 Oyama 1-Chome, Sagamihara-Shi, Kanagawa 229-1186 Japan

URL http://www.ohara-inc.co.jp/

OHARA Corporation (USA) URL http://www.oharacorp.com Address : 50 Columbia Road, Branchburg Township, Somerville, New Jersey 08876-3519 U.S.A. Tel : 908-218-0100 Fax : 908-218-1685

Address : 23141 Arroyo Vista, Suite 200, Rancho Santa Margarita, California 92688 U.S.A. Tel : 949-858-5700 Fax : 949-858-5455

OHARA GmbH (Germany) URL http://www.ohara-gmbh.com Address : Nordring 30A 65719 Hofheim a, Ts, Germany Tel : 06192-9650-50 Fax : 06192-9650-51